

Annex 1: Output scorecard and indicator updates,2018

2018 Executive Director Annual Report to the Executive Board



## Introduction

This annex presents the 2018 progress of the integrated results and resources framework targets of the UNFPA strategic plan, 2018-2021. The annex also provides an overview of the resources spent to make the progress.

Unlike the annex of previous years, which included two items: the output scorecard and the SP indicator update table, this annex in addition includes charts on the trends of the outcome indicators for which data are available. In previous years the charts were in a separate annex referred to as data supplement.

This annex should be read in conjunction with the <u>annex 2</u> of the report, which provides an interactive overview of the results achieved at global, regional and country levels. In addition, the following should be noted:

- (a) The 2018 progress of the outcome and impact indicator are inline with the <u>statistical annex</u> of the 2018 Secretary General's report of Sustainable Development Goal implementation;
- (b) Data is desegregated by least developed countries and small island developing States as recommended by quadrennial comprehensive policy review; Data disaggregation can be seen at www.unfpa.org/data/results.
- (c) Each indicator progress is reported as per the metadata developed by UNFPA. All UNFPA programme countries followed the same definition and methodology for calculation of the indicators. This has improved the quality of the reporting;
- (d) The methodology for calculation of the scorecard of the integrated results and resources framework is harmonised with UNDP, UNICEF and UN-Women;

UNFPA faced some challenges in reporting the 2018 progress of the strategic plan indicators. This includes: (a) non-availability of the data for some of the outcome and impact indicators; (b) the available data for some of the outcome and impact indicators are outdated; and (c) the non-availability of required disaggregation of the data of some of the impact and outcome indicators.

UNFPA continued to support the data generation of Sustainable Development Indicators, most specifically the indicators those prioritised by UNFPA in the strategic plan 2018-2021.

## **Output scorecard**

The analysis of the 2018 results shows that UNFPA progressed as planned and achieved the results it sought to achieve. There are 18 strategic plan outputs. For 12 of those outputs, UNFPA progress toward the targets was 90 per cent and above. For four of the outputs, UNFPA progress was between 60 and 90 per cent of the targets. Progress toward the remaining two outputs was less than 60 per cent. Figure 1 and figure 2 below provide an overview of the output achievement.

Figure 1: Progress in achieving development outputs targets 2018

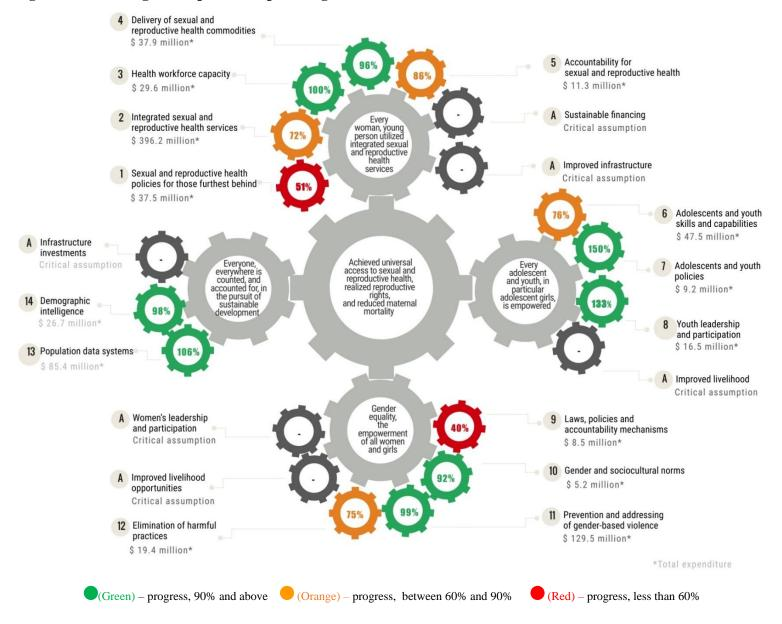


Figure 2: Progress in achieving organizational effectiveness and efficiency outputs taergets, 2018



Table I. Indicator update, integrated results and resources framework of the UNFPA strategic plan, 2018-2021

Goal: Achieved universal access to sexual and reproductive health, realized reproductive rights, and reduced maternal mortality to accelerate progress on the International Conference on Population and Development agenda, to improve the lives of adolescents, youth and women, enabled by population dynamics, human rights, and gender equality

	Indicator	Baseline	2018 progress	2021 target	2030 target
1	Maternal mortality ratio (maternal deaths per 100 000 live births)	216 (2015)	216 (2015)	135	Ended preventable maternal deaths (Sustainable Development Goal target for maternal mortality ratio-70)

## Trends in maternal mortality live births Latin Latin Southern Sub-America South-South-America Developi ked Northern Saharan and the Western Eastern Southern Asia Eastern developi Eastern and the ng Asia Asia ex cludin Asia Africa Caribbea Asia Caribbea regions Asia ng g India countries ng States countries = 2010

Common indicator: World Health Organization (WHO), UNICEF, World Bank

Sustainable Development Goal target: 3.1 By 2030, reduce the global maternal mortality ratio to less than 70 per 100,000 live births

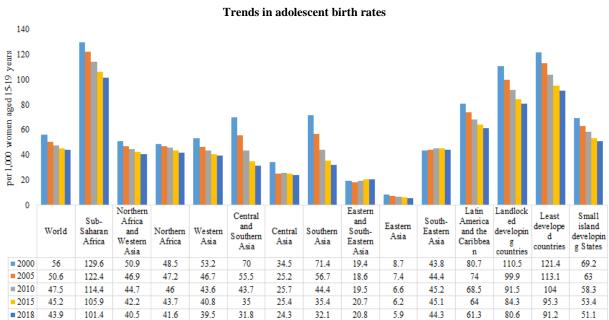
Sustainable Development Goal indicator: 3.1.1

Framework of actions for the follow-up to the Programme of Action of the International Conference on Population and Development beyond 2014 (hereafter referred to as the Framework of actions for the follow-up to the ICPD Programme of Action beyond 2014): States should eliminate preventable maternal mortality and morbidity as urgently as possible by strengthening health systems and thereby ensuring universal access to quality prenatal care, skilled attendance at birth, emergency obstetric care and postnatal care for all women

**Disaggregation**: Age, parity, location, socioeconomic characteristics

Remarks: Every Woman Every Child framework indicator; Maternal Health Trust Fund vision; UNFPA strategic plan (2014-2017) indicator

Indicator	Baseline	2018 progress	2021 target	2030 target
Adolescent birth rate (aged 10-14 years; aged 15-19 years, births per 1,000 women in that age group)	45.2 (2015)	43.9 (2018)	Not available <sup>1</sup>	Not available



Common indicator: None

Sustainable Development Goal target: 3.7 By 2030, ensure universal access to sexual and reproductive health-care services, including for family planning, information and education, and the integration of reproductive health into national strategies and programmes

Sustainable Development Goal indicator: 3.7.2

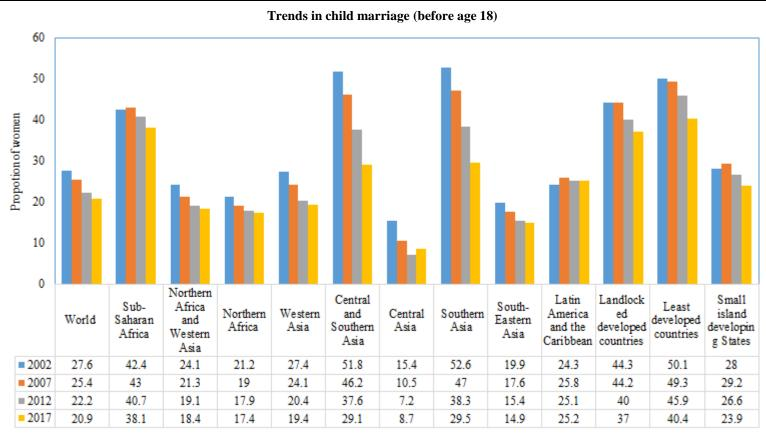
Framework of actions for the follow-up to the ICPD Programme of Action beyond 2014: States should implement their commitments to promote and protect the rights of girls by enacting and implementing targeted and coordinated policies and programmes that concretely address: (a) ensuring gender parity in access to school; (b) providing comprehensive sexuality education; (c) reducing adolescent pregnancy; (d) enabling the reintegration of pregnant girls and young mothers into education at all levels, with a view to empowering the girl child and young women to achieve their fullest potential; and (e) elimination of harmful traditional practices, such as child, early and forced marriage and female genital mutilation/cutting.

**Disaggregation**: Age, education, marital status, socioeconomic status, geographical location **Remarks**: Family Planning 2020 indicator; UNFPA strategic plan (2014-2017) indicator

-

<sup>&</sup>lt;sup>1</sup> Target is not set

		Indicat	tor			Ba	seline		2018 pro	ogress	20	21 target		2030 tai	rget
Proportion of wome or in a union before			4 years wl	no were m	narried	6.4	(2012)		5% (20	)17)		3.0%	(Elir	Less thar minated chil	
					T	rends in	child mar	riage (be	efore age	15)	_				
	25														
:	20														
Propotion of women	15		•												
onof															
potic	10														
Pro															
	5	h	П	h	h	h	ı		ı			П	П		
	0	World	Sub- Saharan Africa	Northern Africa and Western Asia	Northern Africa	We stern Asia	Central and Southern Asia	Central Asia	Southern Asia	South- Eastern Asia	Latin America and the Caribbean	Landlocke d developed countries	Least developed countries	Small island developin g States	
	2002	8.2	14.8	6.1	5.8	6.3	18.6	0.3	18.9	2.8	5.5	13.5	19.1	7	
	007	7.5	15.2	5.2	4.6	5.9	16.3	0.3	16.6	2.6	5.2	14.1	18	6.9	
= 2 <sup>1</sup>	012	6.4 5	14.1 11.8	4.6 3.7	4.5 3.9	4.6 3.4	12.4 7.4	0.3	12.7 7.6	2.2 1.8	5.2 4.6	12.4 10.2	15.9 12.3	6.8 5.8	
<u> </u>	017			3.1											
= 21	2017		11.0	3.7	J.,5										
= 2	2017		11.5	3.1	33		seline		2018 pro	ogress	20	21 target		2030 tai	rget



Common indicator: UNICEF, UN-Women

Sustainable Development Goal target: 5.3 Eliminate all harmful practices, such as child, early and forced marriage and female genital mutilation

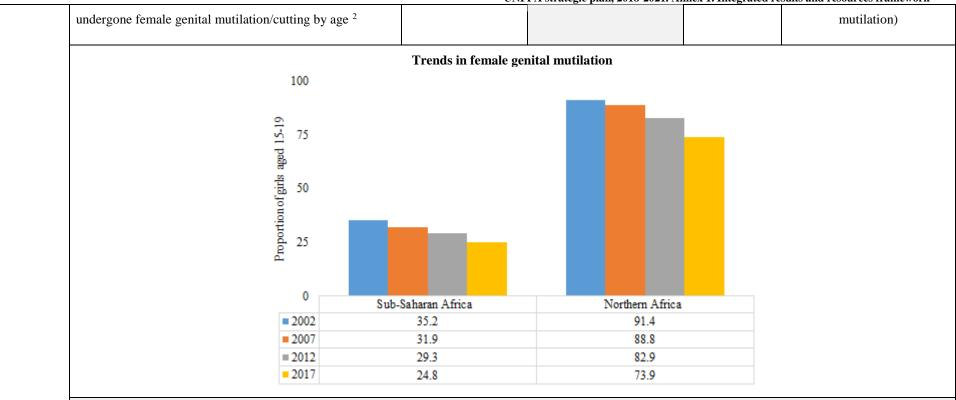
Sustainable Development Goal indicator: 5.3.1

Framework of actions for the follow-up to the ICPD Programme of Action beyond 2014: States should preserve the dignity and rights of women and girls by eradicating all harmful practices, including child, early and forced marriage

Disaggregation: Age, income, place of residence, geographical location, education, ethnicity (for some countries)

Remarks: UNFPA strategic plan (2014-2017) indicator

4	Indicator	Baseline	2018 progress	2021 target	2030 target	
	Proportion of girls and women aged 15-49 years who have	29.3%	24.8% (2017)	15%	Less than 1% (Eliminated female genital	



**Common indicator: UNICEF** 

Sustainable Development Goal target: 5.3 Eliminate all harmful practices, such as child, early and forced marriage and female genital mutilation

Sustainable Development Goal indicator: 5.3.2

Framework of actions for the follow-up to the ICPD Programme of Action beyond 2014: States should develop, support and implement comprehensive and integrated strategies for the eradication of female genital mutilation/cutting

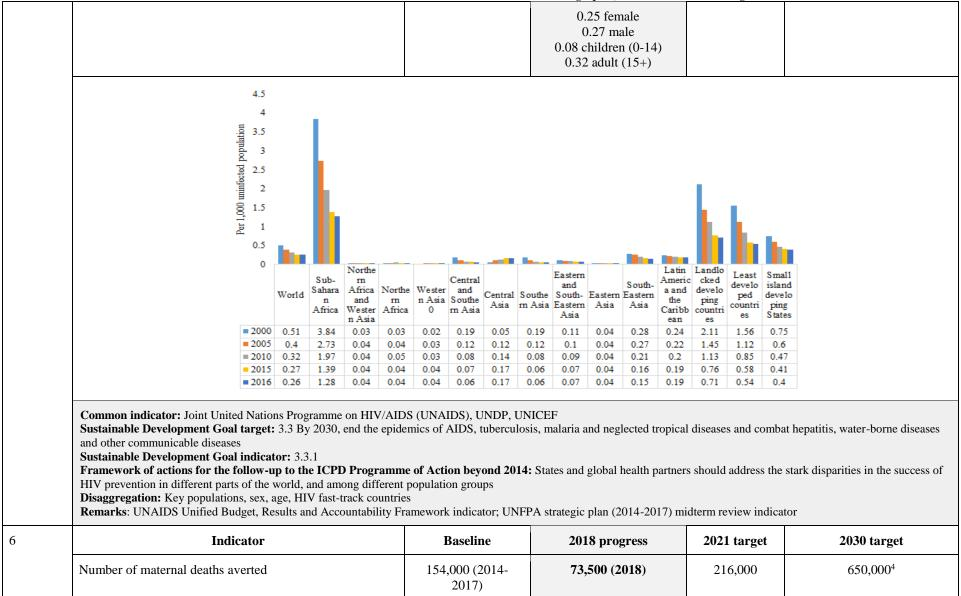
**Disaggregation**: Age, income, place of residence, geographical location, education

Remarks: Direct measurement of the UNFPA strategic plan (2018-2021) transformative result: "End gender-based violence and all harmful practices, including child marriage"; UNICEF-UNFPA joint programme on female genital mutilation/cutting, phase III indicator

5	Indicator	Baseline	2018 progress	2021 target	2030 target
	Number of new HIV infections per 1,000 uninfected population, by sex, age and key populations	$0.26^{3(2016)}$	0.26 (2016)	0.06	0.02

<sup>&</sup>lt;sup>2</sup> Indicator moved to the impact level. This was an outcome 3 indicator of the IRRF presented to the 2017 second regular session of the Executive Board. Baseline and target were calculated using the latest available FGM prevalence data for girls 0-14 years based on DHS or MICS. In some cases, the FGM prevalence data for girls and women 15-19 years is used when data for girls 0-14 years is not available.

<sup>&</sup>lt;sup>3</sup> 2016 data



<sup>&</sup>lt;sup>4</sup> Cumulative target converting three strategic plan cycles (from 2018 onwards) to attain SDGs

Common indicator: None

Related Sustainable Development Goal target: 3.1 By 2030, reduce the global maternal mortality ratio to less than 70 per 100,000 live births

Related Sustainable Development Goal indicator: 3.1.1 Maternal mortality ratio

Framework of actions for the follow-up to the ICPD Programme of Action beyond 2014: States should eliminate preventable maternal mortality and morbidity as urgently as possible by strengthening health systems and thereby ensuring universal access to quality prenatal care, skilled attendance at birth, emergency obstetric care and postnatal care for all women. States must, as a matter of urgency, provide widespread and high-quality information and counselling regarding the benefits and risks of a full range of affordable, accessible, quality contraceptive methods, with special attention to dual method use with male or female condoms, given the continuing risk of sexually transmitted infections and HIV, and ensure access to both contraceptive knowledge and commodities, irrespective of marital status

Disaggregation: None

Remarks: Model-based estimates; indicator is aligned with the UNFPA strategic plan (2018-2021) transformative result: "end preventable maternal deaths"

7	Indicator	Baseline	2018 progress	2021 target	2030 target
	Number of unintended pregnancies averted <sup>5</sup>	35 million	30.1 million	36 million	100 million <sup>6</sup>

Common indicator: None

Related Sustainable Development Goal target: 3.7 By 2030, ensure universal access to sexual and reproductive health-care services, including for family planning, information and education, and the integration of reproductive health into national strategies and programmes; 3.1 By 2030, reduce the global maternal mortality ratio to less than 70 per 100,000 live births

**Related Sustainable Development Goal indicator:** 3.7.1 Proportion of women of reproductive age (aged 15-49 years) who have their need for family planning satisfied with modern methods: 3.1.1 Maternal mortality ratio

Framework of actions for the follow-up to the ICPD Programme of Action beyond 2014: States must, as a matter of urgency, provide widespread and high-quality information and counselling regarding the benefits and risks of a full range of affordable, accessible, quality contraceptive methods, with special attention to dual method use with male or female condoms, given the continuing risk of sexually transmitted infections and HIV, and ensure access to both contraceptive knowledge and commodities, irrespective of marital status

**Disaggregation:** None

**Remarks:** Model-based estimates

Indicator	Baseline	2018 progress	2021 target	2030 target
Number of unsafe abortions averted <sup>7</sup>	11 million	8.9 million	12 million	40 million <sup>8</sup>

Common indicator: None

<sup>5</sup> Represents only UNFPA programme countries

<sup>&</sup>lt;sup>6</sup> Cumulative target converting three strategic plan cycles (from 2018 onwards) to attain SDGs

<sup>&</sup>lt;sup>7</sup> Represents only UNFPA programme countries

<sup>&</sup>lt;sup>8</sup> Cumulative target converting three strategic plan cycles (from 2018 onwards) to attain SDGs

Related Sustainable Development Goal target: 3.1 By 2030, reduce the global maternal mortality ratio to less than 70 per 100,000 live births; 3.7 By 2030, ensure universal access to sexual and reproductive health-care services, including for family planning, information and education, and the integration of reproductive health into national strategies and programmes

**Related Sustainable Development Goal indicator:** 3.1.1 Maternal mortality ratio; 3.7.1 Proportion of women of reproductive age (aged 15-49 years) who have their need for family planning satisfied with modern methods

Framework of actions for the follow-up to the ICPD Programme of Action beyond 2014: States should strive to eliminate the need for abortion by providing universal access to comprehensive sexuality education starting in adolescence, and sexual and reproductive health services, including modern methods of contraception, to all persons in need. States must, as a matter of urgency, provide widespread and high-quality information and counselling regarding the benefits and risks of a full range of affordable, accessible, quality contraceptive methods, with special attention to dual method use with male or female condoms, given the continuing risk of sexually transmitted infections and HIV, and ensure access to both contraceptive knowledge and commodities, irrespective of marital status

**Disaggregation:** None

Remarks: Model-based estimates; Family Planning 2020 indicator

9	Indicator	Baseline	2018 progress	2021 target	2030 target
	Total lives saved <sup>9</sup>	46 million (2014-2017)	15 million (2018)	50 million	150 million <sup>10</sup>

Common indicator: None

**Related Sustainable Development Goal target:** 3.1 By 2030, reduce the global maternal mortality ratio to less than 70 per 100,000 live births; 3.7 By 2030, ensure universal access to sexual and reproductive health-care services, including family planning, information and education, and the integration of reproductive health into national strategies and programmes; 5.2: Eliminate all forms of violence against all women and girls in the public and private spheres, including trafficking and sexual and other types of exploitation; 5.3 Eliminate all harmful practices, such as child, early and forced marriage, and female genital mutilation

Related Sustainable Development Goal indicator: 3.1 By 2030, reduce the global maternal mortality ratio to less than 70 per 100,000 live births; 3.7.1 Proportion of women of reproductive age (aged 15-49 years) who have their need for family planning satisfied with modern methods; 5.2.1 Proportion of ever-partnered women and girls aged 15 years and older subjected to physical, sexual or psychological violence by a current or former intimate partner in the previous 12 months, by form of violence and by age; Proportion of women and girls aged 15 years and older subjected to sexual violence by persons other than an intimate partner in the previous 12 months, by age and place of occurrence; 5.3.1 Proportion of women aged 20-24 years who were married or in a union before age 15 and before age 18; 5.3.2 Proportion of girls and women aged 15-49 years who have undergone female genital mutilation/cutting, by age

Framework of actions for the follow-up to the ICPD Programme of Action beyond 2014: States should eliminate preventable maternal mortality and morbidity as urgently as possible by strengthening health systems and thereby ensuring universal access to quality prenatal care, skilled attendance at birth, emergency obstetric care and postnatal care for all women. States should adopt and implement legislation, policies and measures that prevent, punish and eradicate gender-based violence within and outside the family, as well as in conflict and post-conflict situations. States must, as a matter of urgency, provide widespread and high-quality information and counselling regarding the benefits and risks of a full range of affordable, accessible, quality contraceptive methods, with special attention to dual method use with male or female condoms, given the continuing risk of sexually transmitted infections and HIV, and ensure access to both contraceptive knowledge and commodities, irrespective of marital status

Disaggregation: None

**Remarks:** Model-based estimates

10	0	Indicator	Baseline	2018 progress	2021 target	2030 target
		Number of deaths, missing persons and directly affected persons attributed to disasters per 100,000 population	Not available <sup>11</sup>	Not available	Not available	Not available

<sup>&</sup>lt;sup>9</sup> Represents only UNFPA programme countries

.

 $<sup>^{10}</sup>$  Cumulative target converting three strategic plan cycles (from 2018 onwards) to attain SDGs

<sup>11</sup> SDG target not yet set

Common indicator: UNDP, UNICEF, UN-Women

Sustainable Development Goal target: 1.5 By 2030, build the resilience of the poor and those in vulnerable situations and reduce their exposure and vulnerability to climate-related extreme events and other economic, social and environmental shocks and disasters

Sustainable Development Goal indicator: 1.5.1

Framework of actions for the follow-up to the ICPD Programme of Action beyond 2014: States should develop, strengthen and implement effective, integrated, coordinated and coherent national strategies to eradicate poverty and break the cycles of exclusion and inequality as a condition for achieving development

**Disaggregation:** Type of hazard

Remarks: Sendai Framework for Disaster Risk Reduction 2015 - 2030 indicator

11	Indicator	Baseline	2018 progress	2021 target	2030 target
	Proportion of population below the international poverty line, by sex, age, employment status and geographical location	9.8% 12(2015)	9.2% (2017) 9.1% male 9.4% female 8.6% female adult 14.9% female youth 8.2% male adult 14.5% male youth	6.0%	3.0%

Common indicator: UNDP, UN-Women

Sustainable Development Goal target: 1.1 By 2030, eradicate extreme poverty for all people everywhere, currently measured as people living on less than \$1.25 a day

Sustainable Development Goal indicator: 1.1.1

Framework of actions for the follow-up to the ICPD Programme of Action beyond 2014: States should develop, strengthen and implement effective, integrated, coordinated and coherent national strategies to eradicate poverty and break the cycles of exclusion and inequality as a condition for achieving development

Disaggregation: Sex, age, employment status and geographical location, urban/rural setting

Remarks: In line with the Quadrennial Comprehensive Policy Review: focusing on the eradication of poverty in its all forms and dimensions

Outcome 1: Every woman, adolescent and youth everywhere, especially those furthest behind, has utilized integrated sexual and reproductive health services and exercised reproductive rights, free of coercion, discrimination and violence

	Indicator	Baseline	2018 progress	2021 target	2030 target
1	Number of women who have utilized integrated sexual and reproductive health services	53 million	24 million <sup>13</sup>	60 million	100 million <sup>14</sup>

-

<sup>&</sup>lt;sup>12</sup> Although SDG Target 1.1 - "By 2030, eradicate extreme poverty for all people everywhere, currently measured as people living on less than \$1.25 a day" set vision target for \$1.25 per day, indicator uses the international poverty line of \$1.90 per day

<sup>&</sup>lt;sup>13</sup> Women and young people

<sup>&</sup>lt;sup>14</sup> Cumulative target converting three strategic plan cycles (from 2018 onwards)

3	Proportion of births attended by skilled health personnel  Common indicator: UNICEF, WHO Sustainable Development Goal target: 3.1 By 2030, reduce the gl- Sustainable Development Goal indicator: 3.1.2 Framework of actions for the follow-up to the ICPD Programm possible by strengthening health systems and thereby ensuring universall women, including those living in rural and remote areas Disaggregation: Wealth quintile, residence, age, geographical locate Remarks: Maternal Health Trust Fund indicator; UNFPA strategic  Indicator	78%  obal maternal mortality rate of Action beyond 2014 ersal access to quality prestion	: States should eliminate prevent natal care, skilled attendance at b	able maternal mortal	Universal coverage
2				Not available	
2	Indicator		progress		2000 target
		Baseline	2018	2021 target	2030 target
	Common indicator: None Related Sustainable Development Goal target: 3.7 By 2030, ensurand education, and the integration of reproductive health into nation Related Sustainable Development Goal indicator: 3.1.2 Proportion women of reproductive age (aged 15-49 years) who have their need Framework of actions for the follow-up to the ICPD Programm health services by greatly expanding access to quality services for the long-term investments in training, recruiting and rewarding health-cresources are available to provide universal access to quality sexual should adopt policies and programmes on sexual health to better me young people, the right to health, including sexual and reproductive recognize and prevent violence, ensure the provision of services that Disaggregation: Sex, age, disability, indigenous people, humanitar	al strategies and program on of births attended by sk for family planning satist e of Action beyond 2014 he diagnosis and treatmen care workers to increase the and reproductive health seet the changing sexual ne health and rights, as well t can mitigate the consequence.	mes illed health personnel; 3.8.1 cov ied with modern methods : States should implement full in t of sexually transmitted infectio eir numbers and strengthen their ervices. States should reorient th eds of older persons. States shou as the right to the highest standa	tegration of HIV and ns. States should urge capacity, with a focuse health system to en ald guarantee persons and of care, States sho	other sexual and reproductive ently undertake the necessary as on ensuring that human table continuity of care. States with disabilities, in particular ould enhance their capacity to
	Number of disabled women, adolescent and youth who have utilized integrated sexual and reproductive health services	100,000	Available from 2019 onward	500,000	2 million
	Number of youth who have utilized integrated sexual and reproductive health services	3 million	Available from 2019 onward	4 million	15 million
			Available from 2019 onward	4 million	15 million

	Coverage of essential health services	Not available <sup>15</sup>	64 <sup>16</sup>	Not available	Not available						
	effective, quality and affordable essential medicines and vaccines for Sustainable Development Goal indicator: 3.8.1  Framework of actions for the follow-up to the ICPD Programm potential beneficiaries in their country; (b) the inclusion of essential comprehensive sexual and reproductive health care, especially for years.	Sustainable Development Goal target: 3.8 Achieve universal health coverage, including financial risk protection, access to quality essential health-care services and access to saf effective, quality and affordable essential medicines and vaccines for all  Sustainable Development Goal indicator: 3.8.1  Framework of actions for the follow-up to the ICPD Programme of Action beyond 2014: States should ensure mechanisms for: (a) the fair and affordable participation of all potential beneficiaries in their country; (b) the inclusion of essential sexual and reproductive health services within universal health coverage packages and the realization of comprehensive sexual and reproductive health care, especially for young people and the poor; and (c) the assurance of fairness and equality through the participation of civil society independent commissions and advocacy groups in the oversight of allowable procedures, providers and reimbursements									
4	Indicator	Baseline	2018 progress	2021 target	2030 target						
	Proportion of women of reproductive age (aged 15-49 years) who have their need for family planning satisfied with modern methods	77.2% (2015)	77.4% (2018)	82.4%	93.9%						
	Common indicator: None Sustainable Development Goal target: 3.7 By 2030, ensure universal access to sexual and reproductive health-care services, including for family planning, information and education, and the integration of reproductive health into national strategies and programmes Sustainable Development Goal indicator: 3.7.1 Framework of actions for the follow-up to the ICPD Programme of Action beyond 2014: States must, as a matter of urgency, provide widespread and high-quality information and counselling regarding the benefits and risks of a full range of affordable, accessible, quality contraceptive methods, with special attention to dual method use with male or female condoms, given the continuing risk of sexually transmitted infections and HIV, and ensure access to both contraceptive knowledge and commodities, irrespective of marital status Disaggregation: Countries under the UNFPA Supplies programme Remarks: Family Planning 2020 core indicator										
	Sustainable Development Goal target: 3.7 By 2030, ensure universeducation, and the integration of reproductive health into national sustainable Development Goal indicator: 3.7.1  Framework of actions for the follow-up to the ICPD Programm and counselling regarding the benefits and risks of a full range of a female condoms, given the continuing risk of sexually transmitted is status  Disaggregation: Countries under the UNFPA Supplies programme	trategies and programmes ne of Action beyond 2014: ffordable, accessible, quality infections and HIV, and ensi-	States must, as a matter of ur y contraceptive methods, with	gency, provide widespread h special attention to dual 1	I and high-quality information						
<b>.</b>	Sustainable Development Goal target: 3.7 By 2030, ensure universeducation, and the integration of reproductive health into national sustainable Development Goal indicator: 3.7.1  Framework of actions for the follow-up to the ICPD Programm and counselling regarding the benefits and risks of a full range of a female condoms, given the continuing risk of sexually transmitted is status  Disaggregation: Countries under the UNFPA Supplies programme	trategies and programmes ne of Action beyond 2014: ffordable, accessible, quality infections and HIV, and ensi-	States must, as a matter of ur y contraceptive methods, with	gency, provide widespread h special attention to dual 1	I and high-quality information						

<sup>&</sup>lt;sup>15</sup> SDG tier III indicator, target not yet set

<sup>16</sup> Universal health coverage (UHC) service coverage index

Baseline and targets are set based on data from two sources a) Model-based Estimates and Projections of Family Planning Indicators 2017 [Source: UNDESA, Population Division (2017)]; and,b) Estimated and projections of the number of women 15-49 who are married or in union, 1970-2030 (thousands); 2016 revision [Source: UNDESA, Population Division (2016)]. The baselines and targets are based on data for 185 countries of which 117 were "UNFPA Programme" Countries. Baseline adjusted in 2018 in comparison purpose.

**Related Sustainable Development Goal indicator:** 3.7.1 Proportion of women of reproductive age (aged 15-49 years) who have their need for family planning satisfied with modern methods

Framework of actions for the follow-up to the ICPD Programme of Action beyond 2014: States must, as a matter of urgency, provide widespread and high-quality information and counselling regarding the benefits and risks of a full range of affordable, accessible, quality contraceptive methods, with special attention to dual method use with male or female condoms, given the continuing risk of sexually transmitted infections and HIV, and ensure access to both contraceptive knowledge and commodities, irrespective of marital status

**Disaggregation:** Location, quintile, age, countries under the *UNFPA Supplies* programme

Remarks: Family Planning 2020 core indicator; indicator of the UNFPA Supplies programme; UNFPA strategic plan (2014-2017) indicator

6	Indicator	Baseline	2018 progress	2021 target	2030 target
	Unmet need for family planning (percentage of women of reproductive age, either married or in a union, who have an unmet need for family planning)	11.6 <sup>18</sup> (2017)	11.6 (2018)	2.15	Less than 1% (Eliminated unmet need family planning)

Common indicator: None

Related Sustainable Development Goal target: 3.7 By 2030, ensure universal access to sexual and reproductive health-care services, including for family planning, information and education, and the integration of reproductive health into national strategies and programmes

Related Sustainable Development Goal indicator: 3.7.1 Proportion of women of reproductive age (aged 15-49 years) who have their need for family planning satisfied with modern methods

Framework of actions for the follow-up to the ICPD Programme of Action beyond 2014: States must, as a matter of urgency, provide widespread and high-quality information and counselling regarding the benefits and risks of a full range of affordable, accessible, quality contraceptive methods, with special attention to dual method use with male or female condoms, given the continuing risk of sexually transmitted infections and HIV, and ensure access to both contraceptive knowledge and commodities, irrespective of marital status

Disaggregation: Location, quintile, age, countries under the UNFPA Supplies programme

**Remarks:** Direct measurement of the transformative result: "End the unmet need for family planning"; Family Planning 2020 core indicator; indicator of the *UNFPA Supplies* programme; UNFPA strategic plan (2014-2017) indicator

7	Indicator	Baseline	2018 progress	2021 target	2030 target
	Proportion of countries reporting no contraceptive stockouts in at least 60 per cent of service delivery points during the last three months <sup>19</sup>	79%	Available from 2019 onward	83%	90%

Common indicator: None

Related Sustainable Development Goal target: 3.7 By 2030, ensure universal access to sexual and reproductive health-care services, including for family planning, information and education, and the integration of reproductive health into national strategies and programmes

Related Sustainable Development Goal indicator: 3.7.1 Proportion of women of reproductive age (aged 15-49 years) who have their need for family planning satisfied with

<sup>&</sup>lt;sup>18</sup> Baseline and targets are set based of the data from two sources a) Model-based Estimates and Projections of Family Planning Indicators 2017 [Source: UNDESA, Population Division (2017)]; and,b) Estimated and projections of the number of women 15-49 who are married or in union, 1970-2030 (thousands); 2016 revision [Source: UNDESA, Population Division (2016)]. Baseline adjusted in 2018 for comparison purpose.

<sup>19</sup> Original indicator submitted to the 2017 second regular session edited to update 'number' with 'proportion'

modern methods

Framework of actions for the follow-up to the ICPD Programme of Action beyond 2014: States must, as a matter of urgency, provide widespread and high-quality information and counselling regarding the benefits and risks of a full range of affordable, accessible, quality contraceptive methods, with special attention to dual method use with male or female condoms, given the continuing risk of sexually transmitted infections and HIV, and ensure access to both contraceptive knowledge and commodities, irrespective of marital status

**Disaggregation:** Location, countries under the *UNFPA Supplies* programme

Remarks: Indicator of the UNFPA Supplies programme; Family Planning 2020 core indicator

Output 1: Enhanced capacities to develop and implement policies, including financial protection mechanisms, that prioritize access to information and services for sexual and reproductive health and reproductive rights for those furthest behind, including in humanitarian settings

	Indicator	Baseline	2018 target	2018 actual	2019 target	2020 target	2021 target
1.1	Number of countries that have a costed integrated national sexual and reproductive health plan prioritizing access to a comprehensive package of sexual and reproductive health information and services for adolescents, key populations and marginalized groups	32	50	38	66	80	103
1.2	Number of countries where essential sexual and reproductive health services are included as part of risk pooling and prepayment schemes	43	57	52	63	72	84
1.3	Number of countries that have budgeted emergency preparedness and response and disaster risk reduction plans which integrate sexual and reproductive health	18	34	28	45	65	88

Output 2: Strengthened capacities to provide high-quality, integrated information and services for family planning, comprehensive maternal health, sexually transmitted infections and HIV, as well as information and services that are responsive to emergencies and fragile contexts

	Indicator	Baseline	2018 Target	2018 actual	2019 target	2020 target	2021 target
2.1	Number of countries meeting coverage of emergency obstetric and newborn care, as per the international recommended minimum standards	8	17	21	27	34	56
2.2	Number of women and girls living with obstetric fistula receiving treatment with the support of UNFPA <sup>20</sup>	22,114	23,000	19,702	23,600	25,900	27,500

<sup>&</sup>lt;sup>20</sup> This is a non-cumulative indicator, numbers represent annual progress

\_

2.3	Number of countries in which at least 25 per cent of public health facilities provide quality-assured, adolescent-friendly integrated sexual and reproductive health services	23	32	33	46	59	97
2.4	Number of countries in which at least 60 per cent of public health facilities provide the essential health services package for survivors of sexual violence	33	38	35	44	57	94
2.5	Number of countries in which at least 25 per cent of public health facilities offer cervical cancer screening services	61	64	61	67	75	90
2.6	Number of countries that have applied the sexual and reproductive health/HIV integration index	5	11	9	12	16	21

Output 3: Strengthened capacities of the health workforce, especially those of midwives, in health management and clinical skills for high-quality and integrated sexual and reproductive health services, including in humanitarian settings

	Indicator	Baseline	2018 target	2018 actual	2019 target	2020 target	2021 target
3.1	Number of countries in which all accredited midwifery schools follow the national pre-service curriculum based on the International Confederation of Midwives/WHO standards	34	42	37	49	62	82
3.2	Proportion of newly graduated midwives who are deployed in public health facilities within one year of graduation, with support from UNFPA	11%	13%	36%	15%	20%	25%
3.3	Number of countries in which the needs of persons with disabilities are included in the pre-service curricula of midwives	37	37	38	45	51	67
3.4	Number of health service providers and managers trained on the minimum initial service package with support from UNFPA	6,370	12,734	11,359	19,044	25,199	31,107
3.5	Number of countries in which adolescent health competencies are included in the pre-service curricula of health professionals	37	41	39	52	57	80
3.6	Number of countries in which the prevention of stigma and discrimination is included in the pre-service curricula of health professionals	60	60	61	68	69	82

Output 4: Strengthened capacities to effectively forecast, procure, distribute and track the delivery of sexual and reproductive health commodities, ensuring resilient supply chains

	UNFFA strategic plan, 2016-2021. Almex 1. Integrated results and resources framework							
			Baseline	2018 target	2018 actual	2019 target	2020 target	2021 target
4.1	strate, action	per of countries where a costed supply chain management gy is in place and that take into account recommended as of the UNFPA/WHO implementation guide on ensuring absed contraceptive delivery	20	26	25	39	53	76
4.2	inforr foreca	per of countries using a functional logistics management mation system, including "reaching the last mile", for asting and monitoring essential medicines and supplies, ding sexual and reproductive health commodities	45	56	51	62	71	94
4.3		couple-years of protection for contraceptives procured by PA, including condoms	35.2 million	35.2 million	68.2 million	35.5 million	35.5 million	36.0million
		Output 5: Improved domestic accountability mechanism communities and health-system stakeholders at all level		l reproductive he	alth and reprodu	ictive rights t	hrough the inv	volvement of
		Indicator	Baseline	2018 target	2018 actual	2019 target	2020 target	2021 target
5.1	indica collec	per of countries in which sexual and reproductive health ators, disaggregated at least by age and sex, are periodically sted as part of the national health information system, and publicly available	9	24 <sup>21</sup>	14	25	41	76
5.2	surve	per of countries conducting routine patient satisfaction ys on the provision of sexual and reproductive health tees that make the results publicly available	4	16	7	27	36	57
5.3		Number of countries in which at least 25 per cent of the estimated maternal deaths are notified		70	82	78	83	94
	Indic	ator	Baseline	2018 target	2018 actual	2019 target	2020 target	2021 target
5.4	have	ortion of countries affected by a humanitarian crisis that a functioning inter-agency sexual and reproductive health lination body as a result of UNFPA guidance and leadership	43%	44%	52%	46%	49%	61%

<sup>&</sup>lt;sup>21</sup> Target changed

			UNF	'PA strategic plan, 2	018-2021. Annex 1	. Integrated resu	ilts and resources	framework
		Critical assumption 1: Improved sustainable finance	ring					
1.1		er of countries that annually increase their budget for and reproductive health	To be added	-	Not available	To be added	-	To be
1.2	Propor	rtion of official development assistance that is dedicated luctive health <sup>22</sup>	to 6.23%	-	6.23%	7.00%	-	8.00%
	·	Critical assumption 2: Improved infrastructure, included network	cluding road networ	ks, facility buildin	ngs, water suppl	y, electrical g	rids and a com	municatio
2.1	10,000	er of countries meeting the ratio of health facilities per 0 population laboration with WHO)	To be added	-	37% (countries with hospital beds for 10,000 population) <sup>23</sup>	To be added	-	To be
		Outcome 2: Every adolescent and youth, in particular reproductive rights, in all contexts	lar adolescent girls, i	s empowered to l	nave access to se	xual and repr	oductive healt	h and
		Indicator	Baseline	2018 prog	ress 20	21 target	2030 ta	arget
1	identif HIV a	Percentage of women 15–24 years old who correctly identify both ways of preventing the sexual transmission of HIV and reject major misconceptions about HIV transmission <sup>24</sup>		21.4%		29.0%	44.0	)%
	both w	ntage of men 15–24 years old who correctly identify ways of preventing the sexual transmission of HIV ject major misconceptions about HIV transmission	30.8%	30.8%		39.0%	55.0	)%
	Relate disease Relate Frame opport	Common indicator: UNAIDS Related Sustainable Development Goal target: 3.3 By 2030, end the diseases and other communicable diseases Related Sustainable Development Goal indicator: 3.3.1 Number of n Framework of actions for the follow-up to the ICPD Programme of opportunities, mentoring and skills to build healthy social relationships, engage peer groups and families, and promote tolerance and appreciation		r 1,000 uninfected p : States should guara nce and a life free fro	opulation, by sex, antee for boys, girls	age and key pop s, adolescents an th multisectoral	ulations id young people th strategies and edu	he acation that

 $<sup>^{22}</sup>$  Indicator presented to the 2017 second regular session edited to replace the word 'number' with 'proportion'  $^{23}$  Reporting as a proxy indicator to health facilities per 10,000 population

Numbers only for UNFPA programme countries. Targets calculated based on the historical trends between 2010 and 2014

<sup>&</sup>lt;sup>25</sup> Targets for year 2021 and 2030 are based on historical trends between year 2000 and 2014; Indicator counts only the UNFPA programme countries

should address the stark disparities in the success of HIV prevention in different parts of the world, and among different population groups **Disaggregation:** Age, sex

**Remarks:** UNFPA strategic plan (2014-2017) midterm review indicator

2	Indicator	Baseline	2018 progress	2021 target	2030 target
	Number of countries that engaged adolescents and youth, including marginalized adolescents and youth, in the formulation of national sexual and reproductive health policies	55 (2017)	55 (2017)	101	123

Common indicator: None

Related Sustainable Development Goal target: All the Sustainable Development Goal targets mentioned under the UNFPA strategic plan goal and under outcomes 1 and 3 Related Sustainable Development Goal indicator: All the Sustainable Development Goal indicators mentioned under the UNFPA strategic plan goal and under outcomes 1 and 3 Framework of actions for the follow-up to the ICPD Programme of Action beyond 2014: States should guarantee persons with disabilities, in particular young people, the right to health, including sexual and reproductive health and rights protected

**Disaggregation:** Region, small island developing States, least developed countries

Output 6: Young people, in particular adolescent girls, have the skills and capabilities to make informed choices about their sexual and reproductive health and rights, and well-being

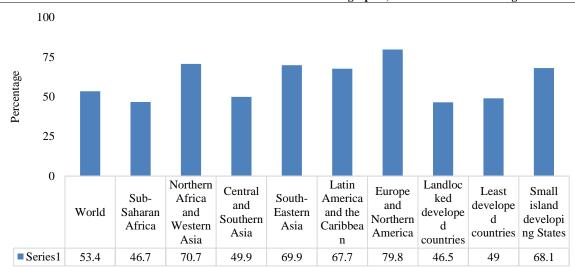
	Indicator	Baseline	2018 target	2018 actual	2019 target	2020 target	2021 target	
6.1	Number of marginalized girls that are reached by life skills programmes that build their health, social and economic assets <sup>26</sup>	1.3 million	2.2 million	2.6 million	2.3 million	2.5 million	3.0 million	
6.2	Number of countries that operationalized school-based comprehensive sexuality education curricula in accordance with international standards	22	31	29	44	71	98	
6.3	Number of countries with a national mechanism or strategy in place to deliver out-of-school comprehensive sexuality education in accordance with international standards	24	33	27	54	64	85	
	Output 7: Policies and programmes in relevant sectors tackle the determinants of adolescent and youth sexual and reproductive health,							

development and well-being

Indicator	Baseline	2018 target	2018 actual	2019	2020 target	2021 target
				target		

<sup>&</sup>lt;sup>26</sup> This is a non-cumulative indicator

			CIVI	A strategic plan, 2	UNFFA strategic pian, 2018-2021. Annex			Hamework
7.1	health reprod	er of countries in which at least two sectors, apart from t sector, have strategies that integrate the sexual and ductive health of adolescents and youth, including those nalized	he 65	69	72	77	86	106
		Output 8: Young people have opportunities to exer sustaining peace	cise leadership and p	articipate in sust	ainable devel	opment, humar	itarian action a	and in
		Indicator	Baseline	2018 target	2018 actua	l 2019 target	2020 target	2021 target
8.1	partici	er of countries that have institutional mechanisms for the pation of young people in policy dialogue and amming, including in peacebuilding processes	65	70	70	81	95	105
8.2	includ	rtion of countries responding to humanitarian crises that e young people in decision- making mechanisms in all s of the humanitarian response	19%	25%	58%	37%	43%	53%
		Critical assumption 1: Improved youth livelihoods				-		
1.1		unemployment rate laboration with the International Labour Organization)	13.37	-	13.23	To be added	-	To be added
	·	Outcome 3: Gender equality, the empowerment of settings	all women and girls,	and reproductive	e rights are ac	vanced in deve	lopment and hu	ımanitarian
		Indicator	Baseline	2018 prog	ress	2021 target	2030 t	arget
1	own in	rtion of women aged 15-49 years who make their nformed decisions regarding sexual relations, ceptive use and reproductive health care	52%	53.4 (201	13)	67%	100	<b>-</b>



Common indicator: UN-Women

Sustainable Development Goal target: 5.6: Ensure universal access to sexual and reproductive health and reproductive rights as agreed and in accordance with the ICPD Programme of Action and the Beijing Platform for Action and the outcome documents of their review conferences

Sustainable Development Goal indicator: 5.6.1

Framework of actions for the follow-up to the ICPD Programme of Action beyond 2014: States should ensure equal opportunities for women to contribute to society as leaders, managers and decision makers, granting them access to positions of power equal to that of men.

Disaggregation: Age

2	Indicator	Baseline	2018 progress	2021 target	2030 target
	Proportion of ever-partnered women and girls aged 15 years and older subjected to physical, sexual or psychological violence by a current or former intimate partner in the previous 12 months, by age and place of occurrence	18.9% <sup>27</sup>	Not available	7.0%	Less than 1% (Eliminated gender- based violence)

Common indicator: UNDP, UN-Women

Sustainable Development Goal target: 5.2: Eliminate all forms of violence against all women and girls in the public and private spheres, including trafficking and sexual and other

types of exploitation

Sustainable Development Goal indicator: 5.2.1

Framework of actions for the follow-up to the ICPD Programme of Action beyond 2014: States should adopt and implement legislation, policies and measures that prevent, punish and eradicate gender-based violence within and outside the family, as well as in conflict and post-conflict situations. Laws that exonerate perpetrators of violence against women and girls, including provisions that allow them to evade punishment if they marry the victim, or are the partners or husbands of the victim, should be revised.

<sup>&</sup>lt;sup>27</sup> Target has been set based on UNFPA's commitment to end gender-based violence and all harmful practices by 2030

	UNFPA strategic plan, 2018-2021. Annex 1. Integrated results and resources framework											
Disaggregation: Form of violence, age Remarks: Direct measurement of the UNFPA strategic plan (2018-2021) transformative result: "End gender-based violence and all harmful practices, including chil UNFPA strategic plan (2014-2017) midterm review indicator  2020-4												
3	Indicator	Baseline	2018 progress	2021 target	2030 target							
	Proportion of women and girls aged 15 years and older subjected to sexual violence by persons other than an intimate partner in the previous 12 months, by age and place of occurrence											
	Common indicator: UNDP Sustainable Development Goal target: 5.2: Eliminate all forms of violence against all women and girls in the public and private spheres, including trafficking and sexual and other types of exploitation Sustainable Development Goal indicator: 5.2.2 Framework of actions for the follow-up to the ICPD Programme of Action beyond 2014: States should adopt and implement legislation, policies and measures that prevent, punish and eradicate gender-based violence within and outside the family, as well as in conflict and post-conflict situations. Laws that exonerate perpetrators of violence against women and girls, including provisions that allow them to evade punishment if they marry the victim, or are the partners or husbands of the victim, should be revised. States should enhance their capacity to recognize and prevent violence, ensure the provision of services that can mitigate the consequences of violence and enable the full rehabilitation of those who experience it.  Disaggregation: Age and place of occurrence Remarks: Direct measurement of the UNFPA strategic plan (2018-2021) transformative result: "End gender-based violence and all harmful practices, including child marriage"											
		-2021) transformative resu	lt: "End gender-based violence a	nd all harmful practi	ces, including child marriage"							
4		-2021) transformative resu <b>Baseline</b>	lt: "End gender-based violence a	nd all harmful practi	ces, including child marriage"  2030 target							
4	Remarks: Direct measurement of the UNFPA strategic plan (2018-											
4	Remarks: Direct measurement of the UNFPA strategic plan (2018-  Indicator  Number of countries with laws and regulations that guarantee full and equal access to women and men aged 15 years and older to sexual and reproductive health care,	Baseline  Not available <sup>29</sup> ss to sexual and reproductionent and the Beijing Platformer of Action beyond 2014	2018 progress  Not available  we health and reproductive rights orm for Action and the outcome of a States should adopt and implen	2021 target  Not available  as agreed and in accordocuments of their re-	2030 target  Not available  ordance with the Programme of eview conferences							

SDG indicator. Data not yet available
 SDG tier III indicator. Data not yet available

Proportion of population reporting having personally felt	Not available <sup>30</sup>	Not available	Not available	Not available
discriminated against or harassed in the previous 12				
months on the basis of a ground of discrimination				
prohibited under international human rights law				

**Common indicator:** Office of the United Nations High Commissioner for Human Rights

Sustainable Development Goal target: 10.3 Ensure equal opportunity and reduce inequalities of outcome, including by eliminating discriminatory laws, policies and practices and promoting appropriate legislation, policies and action in this regard

Sustainable Development Goal indicator: 10.3.1

Framework of actions for the follow-up to the ICPD Programme of Action beyond 2014: States should adopt and implement legislation, policies and measures that prevent, punish and eradicate gender-based violence within and outside the family, as well as in conflict and post-conflict situations

Disaggregation: By ground of discrimination, place where the discrimination occurred

Output 9: Strengthened policy, legal and accountability frameworks to advance gender equality and empower women and girls to exercise their reproductive rights and to be protected from violence and harmful practices

	Indicator	Baseline	2018 target	2018 actual	2019 target	2020 target	2021 target
9.1	Number of countries using strategies to align their laws, policies and regulations on reproductive rights with international human rights standards	49	59	53	68	75	100
9.2	Number of countries that have a national mechanism to engage men and boys in national policies and programmes to advance gender equality and reproductive rights, with support from UNFPA	27	42	34	52	60	83
9.3	Number of countries, with support from UNFPA, that have rolled out intervention models or strategies that empower marginalized and excluded groups to exercise their reproductive rights, and that enable their rights to be protected from gender-based violence and harmful practices	17	37	26	54	71	95
9.4	Number of countries that, as part of their engagement with international human rights mechanisms, have established platforms for dialogue on reproductive rights, with support from UNFPA, fully engaging civil society, including faith-based and state actors	64	72	68	78	83	95

<sup>&</sup>lt;sup>30</sup> SDG tier III indicator. Data not yet available

\_

			UNFPA strategic plan, 2018-2021. Annex 1. Integrated results and resources fram					
	Indicat	tor	Baseline	2018 target	2018 actual	2019 target	2020 target	2021 target
9.5		r of countries in which a national human rights institution ducted an inquiry of the exercise of reproductive rights	37	41	38	49	54	60
		Output 10: Strengthened civil society and community n and girls	nobilization to e	liminate discrimin	natory gender an	d sociocultur	al norms affec	ting women
		Indicator	Baseline	2018 target	2018 actual	2019 target	2020 target	2021 target
10.1	assessm	r of countries that have completed the social norm nent or mapping, based on the social norm framework bed by UNFPA	32	36	35	48	55	60
10.2		Number of countries that utilize the UNFPA manual on social norms and change		24	20	34	43	52
10.3	with su	Number of communities that developed advocacy platforms, with support from UNFPA, to eliminate discriminatory gender and sociocultural norms that affect women and girls		2,000	4,907	2,200	2,400	2,500
	Output 11: Increased multisectoral capacity to prevent and address gender-based violence using a continuum approach in all contexts, with a focus on advocacy, data, health and health systems, psychosocial support and coordination							ts, with a
		Indicator	Baseline	2018 target	2018 actual	2019 target	2020 target	2021 target
11.1	multiple organiz	Number of countries that have a national mechanism to engage multiple stakeholders, including civil society, faith-based organizations, and men and boys, to prevent and address gender-based violence		62	45	74	89	108
11.2	dissemi	r of countries that have national systems to collect and inate disaggregated data on the incidence and prevalence ler-based violence	33	53	40	63	73	94
11.3		r of women subjected to violence that have accessed the al services package <sup>31</sup>	284,000	285,000	627,020	300,000	350,000	400,000

<sup>&</sup>lt;sup>31</sup> This is a non-cumulative indicator

		UNFPA strategic plan, 2018-2021. Annex 1. Integrated results and resources framework							
	Indicator	Baseline	2018 target	2018 actual	2019 target	2020 target	2021 target		
	Number of girls subjected to violence that have accessed the essential services package	281,732	285,000	285,000 <b>265,416</b> 4,500 <b>48,065</b>	300,000	325,000	350,000		
	Number of disabled women and girls subjected to violence that have accessed the essential services package	4,348	4,500		5,000	5,500	6,000		
11.4	Number of countries that have applied the minimum standards for the prevention of and response to gender-based violence in emergencies	41	60	56			99		
11.5	Proportion of countries affected by a humanitarian crisis that have a functioning inter-agency gender-based violence coordination body as a result of UNFPA guidance and leadership	79%	90%	69.5%	90%	97%	97%		
	Output 12: Strengthened response to eliminate harmfu preference	ıl practices, inclu	uding child, early	and forced marr	iage, female g	enital mutilati	on and son		
	Indicator	Baseline	2018 target	2018 actual	2019 target	2020 target	2021 target		
12.1	Number of countries that have developed a costed national action plan to address harmful practices	23	33	26	45	52	69		
12.2	Number of girls who receive, with support from UNFPA, prevention and/or protection services and care related to child, early and forced marriage <sup>32</sup>	900,000	1.0 million	1.84 million	1.5 million	2.0 million	2.5 million		
12.3	Number of girls and women who receive, with support from UNFPA, prevention and/or protection services and care related to female genital mutilation <sup>33</sup>	145,800	800,000	468,439	315,600	366,000	401,800		
12.4	Number of communities that made public declarations to eliminate harmful practices, including child, early and forced marriage and female genital mutilation, with support from	4,100	6,600	7,001	9,400	12,200	14,900		

UNFPA

<sup>&</sup>lt;sup>32</sup> This is a non-cumulative indicator

This is a non-cumulative indicator

			UNF	PA strategic plan, 2	018-2021. Annex	1. Integrated res	ults and resources	s framework				
		Critical assumption 1: Improved livelihood oppor	tunities for women									
1.1		per of women who have livelihood opportunities laboration with UNDP and UN-Women)	To be added	-	-	To be added	-	To be added				
		Critical assumption 2: Improved women's leaders	ship and participation				•	•				
2.1		ortion of women in managerial positions laboration with UNDP and UN-Women)	22.3 (2015) <sup>34</sup>	-	23.4 (2018)	-	-	To be added				
Outcon	ne 4: Every	yone, everywhere, is counted, and accounted for, in t	he pursuit of sustaina	ble development								
1		Indicator	Baseline	Progress as o	of 2018	2021 target		2030 target				
		ortion of countries that: (a) have conducted at least opulation and housing census during the last 10 years	89 (2017)	89 (201'	7)	100%	100%					
		ortion of countries that: (b) have achieved 100 per cent registration	58.4 (2012-2016)	58.4 (2012-	2016) N	lot available	Not available					
		ortion of countries that: (b) have achieved 80 per cent registration	60.4 (2012-2016)	60.4 (2012-2016)		lot available	Not ava	ailable				
	Sustai domes Sustai Frame data or career	Common indicator: None Sustainable Development Goal target: 17.19 By 2030, build on existing initiatives to develop measurements of progress on sustainable development that complement gross domestic product, and support statistical capacity-building in developing countries Sustainable Development Goal indicator: 17.19.2 Framework of actions for the follow-up to the ICPD Programme of Action beyond 2014: States should strengthen national capacity to generate, disseminate and effectively use data on population dynamics, including data from birth and death registration, censuses and periodic representative surveys. Attention should be given to the need for training and career development of young demographers in developing countries, especially training in the newer technologies Disaggregation: Region										
2		Indicator	Baseline	2018 prog	ress	2021 target	2030 t	arget				
		ortion of population expected to be counted as per census round schedule (2015-2024), that is actually ed <sup>35</sup>	62.2	62.8		80	Not ava	ailable				
	Comn	non indicator: None										

 <sup>&</sup>lt;sup>34</sup> Proportion of seats held by women in national parliaments reports as proxy indicator
 <sup>35</sup> Indicator presented to the 2017 second regular session edited to improve the measurement

Related Sustainable Development Goal target: 17.19 By 2030, build on existing initiatives to develop measurements of progress on sustainable development that complement gross domestic product, and support statistical capacity-building in developing countries

Related Sustainable Development Goal indicator: 17.19.2 Proportion of countries that: (a) have conducted at least one population and housing census during the last 10 years; and (b) have achieved 100 per cent birth registration and 80 per cent death registration

Framework of actions for the follow-up to the ICPD Programme of Action beyond 2014: States should strengthen national capacity to generate, disseminate and effectively use data on population dynamics, including data from birth and death registration, censuses and periodic representative surveys. Attention should be given to the need for training and career development of young demographers in developing countries, especially training in the newer technologies

**Disaggregation**: Region

3	Indicator	Baseline	2018 progress	2021 target	2030 target
	Proportion of sustainable development indicators produced at the national level with full disaggregation when relevant to the target, in accordance with the Fundamental Principles of Official Statistics	Not available <sup>36</sup>	Available from 2019 onwards	Not available	Not available

Common indicator: UNDP, UN-Women

Sustainable Development Goal target: 17.18. By 2020, enhance capacity-building support to developing countries, including for least developed countries and small island developing States, to increase significantly the availability of high-quality, timely and reliable data disaggregated by income, gender, age, race, ethnicity, migratory status, disability, geographic location and other characteristics relevant in national contexts

Sustainable Development Goal indicator: 17.18.1

Framework of actions for the follow-up to the ICPD Programme of Action beyond 2014: States and international institutions should strengthen efforts to improve data availability, quality and accessibility and place more population, health and development data in the public domain in order to facilitate sharing and use of knowledge Disaggregation: Region

4	Indicator	Baseline	2018 progress	2021 target	2030 target
	Proportion of countries that have a national urban policy or regional development plan that responds to population dynamics	79%	to be added	89%	95%

**Common indicator:** United Nations Human Settlements Programme (UN-Habitat)

Related Sustainable Development Goal target: 11.a Support positive economic, social and environmental links between urban, peri-urban and rural areas by strengthening national and regional development planning

Related Sustainable Development Goal indicator: 11.a.1 Proportion of population living in cities that implement urban and regional development plans integrating population projections and resource needs, by size of city

Framework of actions for the follow-up to the ICPD Programme of Action beyond 2014: States should capitalize on the opportunities that urbanization provides for sustainable development and undertake proactive participatory planning to harness the benefits of higher population density in urban areas, recognizing the significant impact that greater internal migratory flows have on the distribution and concentration of populations in cities, notably higher energy efficiency in transport and housing, as well as cheaper provision of health, communications and other basic services per capita

Disaggregation: Region

\_

<sup>&</sup>lt;sup>36</sup> SDG tier III indicator, data not yet available

О	Indicator			Ba	aseline		2018	8 progre	SS	2021	target	2030 target
	Proportion of children under 5 years of ag have been registered with a civil authority	ths	3.1	(2017)		73	.1 (2017)		Not av	vailable	100%	
	75 Solution 100 Percentage 50 Solution 25 O											
		World S	Sub- Saharan Africa W	and Vestern Asia	Central and Souther n Asia	South- Eastern Asia	Latin America and the Caribbe an	Norther n America	Landloc ked develop ed countrie s	Least develop ed countrie s	developi ng States	
	■ Series	73.1	46.1	89.2	67.9	82.1	94	94.8	43.2	40.5	81.9	

**Common indicator: UNICEF** 

Sustainable Development Goal target: 16.9 By 2030, provide legal identity for all, including birth registration

**Sustainable Development Goal indicator**: 16.9.1

Framework of actions for the follow-up to the ICPD Programme of Action beyond 2014: States should strengthen national capacity to generate, disseminate and effectively use data on population dynamics, including data from birth and death registration, censuses and periodic representative surveys

data on population dynamics, including data from out and death registration, consuses and periodic representations.

Disaggregation: Sex, age, income, place of residence, geographical location

Output 13: Improved national population data systems to map and address inequalities; to advance the achievement of the Sustainable Development Goals and the commitments of the Programme of Action of the International Conference on Population and Development; and to strengthen interventions in humanitarian crises

	Indicator	Baseline	2018 target	2018 actual	2019 target	2020 target	2021 target
13.1	Proportion of countries with census results disaggregated by age	Not available	Not available <sup>37</sup>	41%	Not	Not	Not

<sup>&</sup>lt;sup>37</sup> Baselines and target will be provided with 2018 annual report to the executive board

	and sex for each enumeration area, publicly accessible online		FPA strategic plan, 2		available	available	available
	Indicator	Baseline	2018 target	2018 actual	2019 target	2020 target	2021 target
13.2	Proportion of countries that release a representative sample of census data within 12 months of launching the main census report	63%	67%	66%	70%	72%	77%
13.3a	Proportion of censuses that include questions on disability	33%	40%	100%	48%	56%	66%
13.3b	Proportion of censuses that include questions on migration <sup>38</sup>	44%	50%	100%	60%	75%	100%
13.4	Proportion of countries that experienced humanitarian crises and that conducted rapid assessments of the affected populations, including pregnant women	89%	91%	61%	92%	92%	93%
13.5	Proportion of high-risk countries that produced a common operational data set on population statistics	22%	29%	41%	33%	37%	43%
13.6	Number of countries that generate and publish annual vital statistics based on civil registration, with support from UNFPA	54	68	55	77	86	95
13.7	Number of countries that produced 17 UNFPA-prioritized Sustainable Development Goal indicators domestically <sup>39</sup>						
	3.1.1 Maternal mortality ratio	131	131	134	132	133	134
	3.1.2 Proportion of births attended by skilled health personnel	132	132	134	132	133	134
	3.3.1 Number of new HIV infections per 1,000 uninfected population, by sex, age and key populations	106	106	118	107	110	114
	3.7.1 Proportion of women of reproductive age (aged 15-49 years) who have their need for family planning satisfied with modern methods	115	117	132	120	121	122

<sup>38</sup> This sub indicator added to the IRRF presented to the 2017 second regular session of the Executive Board

<sup>&</sup>lt;sup>39</sup> Indicator presented to the 2017 second regular session edited to update the unit of measurement

	0112	- 11 berategre plan, 2	010-2021. Ailliex 1.	integrated resu	to tilla resources	Trume Work
3.7.2 Adolescent birth rate (aged 10-14 years; aged 15-19 years) per 1,000 women in that age group	123	125	129	128	130	132
Indicator	Baseline	2018 target	2018 actual	2019 target	2020 target	2021 target
3.8.1 Coverage of essential health services	Not available <sup>40</sup>	Not available	Not available	Not available	Not available	Not available
5.2.1 Proportion of ever-partnered women and girls aged 15 years and older subjected to physical, sexual or psychological violence by a current or former intimate partner in the previous 12 months, by form of violence and by age	91	95	109	99	106	113
5.2.2 Proportion of women and girls aged 15 years and older subjected to sexual violence by persons other than an intimate partner in the previous 12 months, by age and place of occurrence	Not available <sup>41</sup>	Not available	Not available	Not available	Not available	Not available
5.3.1 Proportion of women aged 20-24 years who were married or in a union before age 15 and before age 18	108	110	98	113	117	119
5.3.2 Proportion of girls and women aged 15-49 years who have undergone female genital mutilation/cutting, by age	29	29	43	30	30	30
5.6.1 Proportion of women aged 15-49 years who make their own informed decisions regarding sexual relations, contraceptive use and reproductive health care	46	51	64	56	61	66
5.6.2 Number of countries with laws and regulations that guarantee full and equal access to women and men aged 15 years and older to sexual and reproductive health care, information and education	Not available <sup>42</sup>	Not available	Not available	Not available	Not available	Not available
10.3.1 Proportion of population reporting having personally felt discriminated against or harassed in the previous 12 months on	Not available <sup>43</sup>	Not available	Not available	Not available	Not available	Not available

<sup>&</sup>lt;sup>40</sup> Tier III SDG indicator

<sup>41</sup> Tier III SDG indicator
42 Tier III SDG indicator

<sup>&</sup>lt;sup>43</sup> Tier III SDG indicator

Not

available

57%

Not

available

Not

available

			UNF	PA strategic plan, 2	2018-2021. Annex 1.	Integrated resu	lts and resources	framework
		asis of a ground of discrimination prohibited under ational human rights law						
	Indica	ntor	Baseline	2018 target	2018 actual	2019 target	2020 target	2021 target
	urban	Proportion of population living in cities that implement and regional development plans integrating population tions and resource needs, by size of city	Not available <sup>44</sup>	Not available	Not available	Not available	Not available	Not available
		Proportion of children under 5 years of age whose births been registered with a civil authority, by age	106	106	80	108	109	112
	produc releva:	1 Proportion of sustainable development indicators ced at the national level with full disaggregation when nt to the target, in accordance with the Fundamental ples of Official Statistics	Not available <sup>45</sup>	Not available	Not available	Not available	Not available	Not available
	one population and housing censu	2 Proportion of countries that (a) have conducted at least opulation and housing census in the last 10 years; and (b) chieved 100 per cent birth registration and 80 per cent death ation	82	84	83	87	90	100
	<b>'</b>	Output 14: Mainstreamed demographic intelligence to and advocacy	improve the resp	onsiveness, targe	eting and impact	of developme	ent policies, pro	ogrammes
		Indicator	Baseline	2018 target	2018 actual	2019 target	2020 target	2021 target
14.1	popula	rtion of countries that generate publically available ation projections at national and subnational levels, tregated by age, sex, location	36%	48%	48%	59%	67%	81%

<sup>44</sup> Tier III SDG indicator

14.2

Proportion of countries with national development plans that explicitly integrate demographic dynamics, including changing

Disaggregation: Region

Not

available<sup>46</sup>

Not available

<sup>45</sup> Tier III SDG indicator

 $<sup>^{</sup>m 46}$  Baselines and target will be provided with 2018 annual report to the executive board

		0111	PA strategic plan, 2	010-2021. Almcx 1.	integrateu resu	tis and resources	II alliewol k
	age structure, population distribution and urbanization  Disaggregation: Region						
	Indicator	Baseline	2018 target	2018 actual	2019 target	2020 target	2021 target
14.3	Number of countries that generate and use small area estimations of sexual and reproductive health and reproductive rights indicators for programme planning <sup>47</sup>	0	10	13	15	20	25
	Disaggregation: Region						
14.4	Proportion of countries that generate and use mapping (at the district level or below) to illustrate the vulnerability of their population to disasters and humanitarian crises	36%	67%	32%	74%	79%	82%
	Disaggregation: Region, humanitarian priority country						
14.5	Proportion of outcome documents of global and regional intergovernmental processes supported by UNFPA that address sexual and reproductive health, reproductive rights, gender equality, the needs of adolescents and youth, and population dynamics	80%	80%	92%	83%	85%	90%
	Disaggregation: Regional level, global level						
	Regional level	-	-	100%	-	-	-
	Global level	-	-	94%	-	-	-
	Critical assumption 1: Improved infrastructure investi	ments, including	information man	agement technolo	ogy		
1.1	Information, communication and technology development index (in collaboration with the International Telecommunication Union)	5.11 (2017)	-	5.11 (2017)	-	-	-

<sup>&</sup>lt;sup>47</sup> Indicator presented to the 2017 second regular session edited to replace 'proportion' with 'number'

	Organizational effectiveness and efficiency (abbreviated		· left column of th				
	Indicator	Baseline	2018 target	2018 actual	2019	2020	2021
1	Proportion of country programmes rated as "good" performers	86%	88%	88%	88%	89%	90%
2	Proportion of UNFPA offices that have at least one or more high or critical risks assessed for which mitigation plans exist	60%	70%	99%	80%	90%	95%
	Remarks: In accordance with paragraph 57 (i) on improved risk management within the United Nations system, Quadrennial Comprehensive Policy Review						
3	Proportion of internal and external audit recommendations followed-up and implemented as per the estimated deadline	60%	63%	84%	66%	69%	72%
4	Rating in the Aid Transparency Tracker  Shared Quadrennial Comprehensive Policy Review indicator  Remarks: In accordance with paragraph 30 on enhanced accountability, transparency, efficiency and effectiveness in the funding of United Nations operational activities for development, Quadrennial Comprehensive Policy Review	Ambitious	Ambitious	Not available yet	Ambitious	Ambitious	Ambitious
	Organizational effectiveness and efficiency output 1: In	mproved progran	nming for results				l .
	Indicator	Baseline	2018 target	2018 actual	2019	2020	2021
OEE 1.1	Proportion of country programme documents that meet quality criteria -After Programme Review Committee review  Remarks: In accordance with paragraph 12 on results-based management, Quadrennial Comprehensive Policy Review	95%	95%	79%	95%	95%	95%
	Proportion of country programme documents that meet quality criteria -Prior to Programme Review Committee review	75%	79%	53%	83%	87%	90%
OEE 1.2	Number of country offices that track and report on expenditures using gender markers validated by a quality assurance process	Not applicable	Not	Not	83	89	95

	Shared Quadrennial Comprehensive Policy Review indicator		applicable <sup>48</sup>	available <sup>49</sup>	3		
	Remarks: In accordance with paragraph 13 on women's empowerment and gender equality, Quadrennial Comprehensive Policy Review						
	Indicator	Baseline	2018 target	2018 actual	2019	2020	2021
OEE 1.3	Number of United Nations System-wide Action Plan on Gender Equality and the Empowerment of Women performance indicators for which UNFPA meets and exceeds requirements  Shared Quadrennial Comprehensive Policy Review indicator  Remarks: In accordance with paragraph 13 on women's empowerment and gender equality, Quadrennial Comprehensive Policy Review	12 indicators meet requirements and 2 indicators exceed requirements	Not available <sup>50</sup>	Not available	review of technical	to be identified the performance notes which are n at the inter-ag	e indicators e still under
OEE 1.4	Extent to which UNFPA develops and implements a corporate disability strategy	Not applicable <sup>51</sup>	Drafted	Developed	Piloted	50% of indicators achieved	75% of indicators achieved
OEE 1.5	Proportion of new country programme documents that address the needs of people with disabilities	50%	60%	65%	65%	70%	75%
OEE 1.6	Proportion of expenditures with a significant gender component and with gender as a principal objective  Remarks: In accordance with paragraph 13 on women's empowerment and gender equality, Quadrennial Comprehensive Policy Review	64%	65%	67.2%	66%	67%	69%
OEE 1.7	Proportion of corporate-level evaluations completed as planned  Remarks: In accordance with paragraph 21(c) on strengthening support to national evaluation capacities, and paragraph 12 on results-based management, Quadrennial Comprehensive Policy Review	100%	100%	100%	100%	100%	100%

The validation methodology and quality assurance process are expected to be in place only after 2018.
 Quality assurance process not
 The assessment results not received as of April 27th 2019

<sup>&</sup>lt;sup>51</sup> The preparation of a corporate disability strategy is planned to start in 2018.

		UIN	FFA strategic pian, 2	in, 2018-2021. Annex 1. Integrated results and resour			es iramework	
	Proportion of programme-level evaluations completed as planned	49%	60%	92%	70%	80%	85%	
	Indicator	Baseline	2018 target	2018 actual	2019	2020	2021	
OEE 1.8	Proportion of corporate-level evaluation reports assessed at least "good", as per the UNFPA evaluation quality assessment tool  Remarks: In accordance with paragraph 21(c) on strengthening support to national evaluation capacities, and paragraph 12 on results-based management, Quadrennial Comprehensive Policy Review	100%	100%	100%	100%	100%	100%	
	Proportion of programme-level evaluation reports assessed at least "good", as per the UNFPA evaluation quality assessment tool	92%	95%	80%	95%	95%	95%	
OEE 1.9	Proportion of accepted evaluation recommendations for which the actions due in the year have been completed  Remarks: In accordance with paragraph 21(c) on strengthening support to national evaluation capacities, and paragraph 12 on results-based management, Quadrennial Comprehensive Policy Review	79%	83%	89.5%	85%	86%	88%	
OEE 1.10	Proportion of new country programme documents that factored in evaluative evidence  Remarks: In accordance with paragraph 21(c) on strengthening support to national evaluation capacities, and paragraph 12 on results-based management, Quadrennial Comprehensive Policy Review	65%	70%	79%	75%	80%	85%	
OEE 1.11	Proportion of country offices that implement the UNFPA minimum preparedness actions  Remarks: In accordance with paragraph 14 on greater cooperation and complementarity among development, disaster risk reduction, humanitarian action and sustaining peace, Quadrennial Comprehensive Policy Review	40%	63%	64%	66%	72%	74%	

		UNI	PA strategic pian, 2	010-2021. Alliex 1.	integrateu resu	its and resources	Hamework
	Proportion of regional and subregional offices that implement the UNFPA minimum preparedness actions	13%	25%	100%	50%	63%	75%
	Indicator	Baseline	2018 target	2018 actual	2019	2020	2021
OEE 1.12	Number of UNFPA offices that use South-South and triangular cooperation to address countries' priorities  Remarks: In accordance with paragraph 21(e) on supporting technical and scientific cooperation and North-South, South-South and triangular, regional and international cooperation; and in accordance with paragraph 23 on enhancing support to South-South and triangular cooperation, Quadrennial Comprehensive Policy Review	22	30	64	37	43	53
OEE 1.13	Proportion of UNFPA offices that pilot or transition to scale innovations  Disaggregation: Divisions at headquarters, regional and subregional offices  Remarks: In accordance with paragraph 21(e) on supporting technical and scientific cooperation and North-South, South-South and triangular, regional and international cooperation, Quadrennial Comprehensive Policy Review	45%	49%	85%	49%	52%	52%
OEE 1.14	Proportion of key thematic areas supported with a full knowledge package <sup>52</sup> Remarks: In accordance with paragraph 70 on knowledge management, Quadrennial Comprehensive Policy Review	Not applicable <sup>53</sup>	40%	73%	60%	70%	80%

Indicator presented to the 2017 second regular session of the Executive Boars edited to include the word 'key.'
 Full knowledge packages for key thematic areas have not been developed before and their availability is expected from 2018 onwards.

OEE 1.15	Proportion of programme planning or management processes covered by a unified information technology solution having integrated knowledge management	Not applicable	Not applicable	Not applicable	Not applicable	50%	80%
	Remarks: In accordance with paragraph 70 on knowledge management, Quadrennial Comprehensive Policy Review						
	Organizational effectiveness and efficiency output 2: O	ptimized manage	ement of resource	es			
	Indicator	Baseline	2018 target	2018 actual	2019 target	2020 target	2021 target
OEE 2.1	Proportion of managerial positions having completed managerial certification and 360 degree feedback after one year in post  Remarks: In accordance with paragraph 74 on staff capacities, Quadrennial Comprehensive Policy Review	Not applicable	Not applicable	5%	25%	50%	75%
OEE 2.2	Vacancy rate for core positions	16%	15%	20.38%	13%	11%	10%
OEE 2.3	Proportion of Level 1 and Level 2 humanitarian emergencies in which surge deployment was achieved within lead response time  Remarks: In accordance with paragraph 14 on greater cooperation and complementarity among development, disaster risk reduction, humanitarian action and sustaining peace, Quadrennial Comprehensive Policy Review	33%	65%	65%	70%	75%	80%
	Proportion of Level 3 humanitarian emergencies in which surge deployment was achieved within lead response time	0%	60%	No new L3 emergencies in 2018	65%	70%	75%
OEE 2.4	Percentage of staff who are female - all staff  Remarks: Shared Quadrennial Comprehensive Policy Review indicator.  In accordance with paragraph 73 on gender balance, Quadrennial  Comprehensive Policy Review	50.8%	50.0%	50.8%	50.0%	50.0%	50.0%

<sup>&</sup>lt;sup>54</sup> Full coverage of programme planning or management processes by a unified information technology solution is expected after 2019.

		UNFPA strategic plan, 2018-2021. Annex 1. Integrated results and resources fi						
	Percentage of staff who are female - internationally recruited	49.6%	50.0%	50.3%	50.0%	50.0%	50.0%	
	Professional grade 1-Professional grade 2	61.9%	61.9%	64.86%	61.9%	61.9%	61.9%	
	Professional grade 3	53.1%	53.1%	57.45%	53.1%	53.1%	53.1%	
	Professional grade 4	44.8%	46.0%	42.99%	47.0%	48.0%	50.0%	
	Professional grade 5	49.7%	50.0%	50.0%	50.0%	50.0%	50.0%	
	Professional grade 6/ Director level 1	49.2%	50.0%	47.3%	50.0%	50.0%	50.0%	
	Director level 2 and levels above	36.8%	42.0%	30.77%	47.3%	47.3%	50.0%	
	Percentage of staff who are female - national staff (national officer, all levels)	53.2%	53.2%	54.75%	53.2%	53.2%	53.2%	
	Percentage of staff who are female - general service staff	50.1%	50.0%	48.62%	50.0%	50.0%	50.0%	
OEE 2.5	Staff engagement index <sup>55</sup> - staff engagement	85%	Not applicable	84%	87%	Not applicable	90%	
	Staff engagement index - staff alignment to UNFPA mandate	86%	Not applicable	88%	88%	Not applicable	90%	
OEE 2.6	Proportion of staff perceiving that they are held accountable for their performance <sup>56</sup>	95%	Not applicable	94%	95%	Not applicable	96%	
OEE 2.7	Proportion of total resources used for recurring management costs	12.3%	14.3%	12.07%	14.4%	14.7%	15.7%	

Data source for this indicator is biennial, targets were set accordingly for every two years.
 Data source for this indicator is biennial, targets were set accordingly for every two years.

		UNF	PA strategic pian, 2	018-2021. Annex 1.	integrated resu	its and resources	Trainework
	Remarks: In accordance with paragraph 34 (b) on identifying the level of resources adequate for administrative, management and programme support costs, Quadrennial Comprehensive Policy Review						
OEE 2.8	Implementation rate for regular resources	96.5%	97.0%	96.52%	97.0%	97.0%	97.0%
	Indicator	Baseline	2018 target	2018 actual	2019	2020	2021
OEE 2.9	Proportion of non-core donor agreements expiring in a given year that have spent 95 per cent of the original agreement amount by the end of the original agreement period	76%	78%	90%	80%	82%	84%
OEE 2.10	Proportion of negative implementing partner audits	10% (2016)	9%	12% (2017)	7%	6%	5%
	Proportion of related unsupported expenditure	1% (2016)	1%	1% (2017)	1%	1%	1%
OEE 2.11	Proportion of identified manual back office or support processes that become fully automated <sup>57</sup>	Not applicable	Not applicable	Not applicable	10%	50%	100%
OEE 2.12 <sup>58</sup>	Proportion of country offices that have adopted and implemented common procurement services  Shared Quadrennial Comprehensive Policy Review indicator  Remarks: In accordance with paragraph 65 on harmonized business practices, including shared premises and joint back-office procurement, and collaborative procurement at global, regional and country levels, Quadrennial Comprehensive Policy Review	54%	55%	50%	57%	59%	60%
	Proportion of country offices that have adopted and implemented common financial services	70%	73%	90%	75%	77%	79%

<sup>57</sup> Indicator presented to the 2017 second regular session of the Executive Board edited to replace 'number of back office functions' with 'proportion of back office functions.'

Data on the proportion of country offices that have adopted and implemented a minimum of five common long-term agreements, common logistics services and common facility services, including common premises is planned to be included based on future country offices reports.

		0111	I A strategic plan, 2	010-2021. Millex 1.	integrated resu	its and resources	Trume work
	Proportion of country offices that have adopted and implemented common information and communication technology services	55%	57%	62%	59%	60%	62%
	Proportion of country offices that have adopted and implemented common human resources services	43%	44%	63%	46%	47%	49%
	Indicator	Baseline	2018 target	2018 actual	2019	2020	2021
OEE 2.13	Proportion of reduction of greenhouse gas emissions	100% (19,283 tonnes of CO2e)	98% (18,897 tonnes of CO2e, 2% reduction of baseline value)	92% (17,682 tonnes of CO2e, 7% reduction of baseline value)	95% (18,319 tonnes of CO2e, 5% reduction of baseline value)	93% (17,933 tonnes of CO2e, 7% reduction of baseline value)	90% (17,355 tonnes of CO2e, 10% reduction of baseline value)
	Organizational effectiveness and efficiency output 3: In	ncreased contribu	ition to United Na	ations system-wic	de results, co	ordination and	coherence
	Indicator	Baseline	2018 target	2018 actual	2019 target	2020 target	2021 target
OEE 3.1	Proportion of results group chair or co-chair posts that UNFPA holds in United Nations country teams  Disaggregation: Thematic area  Remarks: In accordance with paragraph 57 on improving the efficiency and effectiveness of the resident coordinator system to better coordinate the United Nations country team and to work collaboratively to implement the United Nations Development Assistance Framework or equivalent planning framework, Quadrennial Comprehensive Policy Review	15.4%	16.0%	30%	16.0%	17.0%	17.0%
OEE 3.2	Percentage of country offices that apply the standard operating procedures for United Nations country teams, or components of it  Disaggregation: Signed United Nations Development Assistance Framework at the outcome level, joint national/United Nations steering committee, results groups aligned with national coordination	73%	80%	61%	84%	87%	90%

	-		,				
	mechanisms, workplans of joint results groups aligned with the United Nations Development Assistance Framework, joint resource mobilization strategy, common budgetary framework, joint communication strategy, fully implemented business operations strategy Remarks: In accordance with paragraph 51 on harmonized programming instruments, business practices, processes and reporting in alignment with the United Nations Development Assistance Framework or equivalent planning framework; paragraph 60 on the "Delivering as one" approach; and paragraph 62 on standard operating procedures and business operating strategies, Quadrennial Comprehensive Policy Review						
	Indicator	Baseline	2018 target	2018 actual	2019	2020	2021
OEE 3.3 <sup>59</sup>	Contribution in cash provided to the resident coordinator system (in millions of dollars)  Remarks: Shared Quadrennial Comprehensive Policy Review indicator. In accordance with paragraphs 53 and 57 (g) on the resident coordinator system, Quadrennial Comprehensive Policy	2.3	2.3	4.6	2.3	2.3	2.3
	Review						
	Contribution in kind provided to the resident coordinator system - strategic analysis and planning (number of UNFPA country offices)	100	100	107	103	103	105
	Contribution in kind provided to the resident coordinator system - external communications and advocacy (number of UNFPA country offices)	90	92	82	92	92	95
	Contribution in kind provided to the resident coordinator system - serving at least a month as acting resident coordinator (number of UNFPA country offices)	30	30	39	30	30	30

-

<sup>&</sup>lt;sup>59</sup> Contribution in kind provided to the resident coordinator system by chairing inter-agency working groups is presented separately as indicator OEE 3.1

		UNI	PA strategic plan, 2	010-2021. Allilex 1.	integrateu resu	its and resources	Hamework
OEE 3.4	Number of countries in which UNFPA is contributing to joint programmes  Remarks: In accordance with paragraph 6 on strengthening the United Nations development system to enhance its coherence and efficiency, and its capacity to address effectively the full range of development challenges, as set out in the 2030 Agenda for Sustainable Development, Quadrennial Comprehensive Policy Review	104	106	118	108	111	111
	Number of countries in which UNFPA is contributing to joint risk assessments	95	100	61	101	102	103
	Number of countries in which UNFPA is contributing to joint conflict analysis together with humanitarian country team and/or United Nations Mission (when present)	77	85	55	85	86	86
	Organizational effectiveness and efficiency output 4: E	nhanced commu	nication, resource	e mobilization an	d partnershi	ps for impact	
	Indicator	Baseline	2018 target	2018 actual	2019 target	2020 target	2021 target
OEE 4.1	Volume of communications in traditional and social media - number of times UNFPA is mentioned in the media  Remarks: This indicator refers to the number of times UNFPA is mentioned in the media; the number of unique visitors to the UNFPA website; and the number of followers on social media	7,325	7,545	23,978	7,771	8,004	8,244
	Volume of communications in traditional and social media - number of unique visitors to the UNFPA website	1.81 million	1.98 million	2.19 million	2.06 million	2.12 million	2.18 million
	Volume of communications in traditional and social media - Facebook	300,000	320,000	292,309	325,000	330,000	335,000
	Volume of communications in traditional and social media - Twitter	130,000	155,000	158,620	200,000	205,000	210,000
OEE 4.2	Amount contributed by donors other than the top 15 (in millions of dollars)	84.0	144.8	288	150.8	170.0	170.8

		UNI	FPA strategic pian, 2	2018-2021. Annex 1.	. Integrated results and resources framework			
	Remarks: In accordance with paragraph 34 (c) on exploring options to broaden and diversify the donor base, Quadrennial Comprehensive Policy Review							
OEE 4.3	Proportion of annual resource mobilization targets met - total resources  Remarks: In accordance with paragraph 34 (c) on exploring options to broaden and diversify the donor base and paragraph 38 on exploring innovative funding approaches, Quadrennial Comprehensive Policy Review	76%	90%	143%	95%	100%	100%	
	Proportion of annual resource mobilization targets met - core resources	73%	93%	108%	95%	100%	100%	
	Proportion of annual resource mobilization targets met - non-core resources	79%	88%	166%	95%	100%	100%	
	Proportion of annual resource mobilization targets met - traditional donors	75%	90%	141%	95%	100%	100%	
	Proportion of annual resource mobilization targets met - non-traditional donors	80%	87%	150%	93%	100%	100%	
OEE 4.4	Proportion of UNFPA co-financing funded through pooled funds  Remarks: In accordance with paragraph 33 on inter-agency pooled funding mechanisms and pooled funds, Quadrennial Comprehensive Policy Review	20%	26%	13%	24%	23%	23%	
	Proportion of UNFPA co-financing funded through thematic funding mechanisms	17%	45%	24%	50%	45%	40%	
OEE 4.5	Number of people reached through partnerships that ensure high visibility <sup>60</sup> Remarks: In accordance with paragraph 22 on national, regional and global partnerships, Quadrennial Comprehensive Policy Review	-	-	72 million	73 million	74 million	75 million	

<sup>&</sup>lt;sup>60</sup> Baselines and targets amended in 2018

OEE 4.6	Number of knowledge solutions developed through partnerships that emphasize innovative solutions	90	85	120	94	101	102
	Remarks: In accordance with paragraph 22 on national, regional and global partnerships, Quadrennial Comprehensive Policy Review						